Sky Factory IECEE IRIS w Revelation Luminous SkyCeilings Ref. No. DK-128546-UL

Sky Factory

IRIS w Revelation Series Specifications

Sky Factory provided external dimmable power supply (where specified) Converts 90-305V AC to 24V DC UL (U.S. and Canada) Recognized and CE Compliant Maximum Watts (Useable) per power supply: 600 Watts Available sizes: 40W, 60W, 80W, 100W, 150W, 185W, 240W, 320W, 480W, 600W Size and quantity per installation calculated by Sky Factory In-line switch between AC source and power supply required Power supply must be mounted in dry locations. Surface mountable Multiple supplies may be required. Power supply is specified for Sky Factory IRIS Series fixtures only. Sunricher DMX 512 & RDM Decoder (where specified) Receives power cables from IRIS light box and signal wires from LPC1 Decoder must be Separated Extra Low Voltage (SELV)

Maximum Up: 5x(192)W Open air environment recommended Model and quantity per installation calculated by Sky Factory

Pharos LPC 1 (where specified) Extension for TPS5 connectivity Provides PoE power, DMX and DALI outputs, RS232 serial and 8 digital/analog inputs for triggering and integration 100-240V AC; DIN rail compatible Open air environment recommended

Pharos Expert Switch (where specified) Ethernet switch for LPS 5 to LPC 1 Provides power and data using PoE technology

Pharos TPS 5 wall control

Maximum Uout: 24VDC

12.7cm touch screen; 800x480 24bpp with on/off, dimming, and automated Sunrise-to-Sunset Biomimicry cycles
Single or Multi-room control with custom User Interface
Wall mounted w Universal Mounting Plate (provided)
Fits UK, EU& US 1-Gang and UK 2-gang backbox (not provided)
35' (10.6m) Cat 6 cable provided. PoE from IR-24PS
Comes in Jet Black or Signal White

Meanwell HDR-60-24 power supply Provides power to the Expert Switch Universal input 85-264V AC (277V AC operational) DIN rail mountable; Isolation class II Conforms to BS EN/EN61000-3-2

IRIS w Revelation Series

Back Illuminated Sky Image Ceiling IR-24-RVN, IR-26-RVN, IR-33-RVN, IR-34-RVN, IR-36-RVN, IR-44-RVN, and IR-46-RVN Series

Circadian illusion of nature:

The sunrise-to-sunset color shift and daylight variability fluctuations generated by IRIS are the result of its proprietary, cross-functional LED modules:

PRISM LED -

The Proprietary *index* for Spectrum Modulation (PRiSM) combines seven distinct wavelengths that realistically generate the sky's natural color and light intensity changes from sunrise to sunset.

DIAL LED -

The Daylight *intensity* Algorithm (DiAL) modulates daytime light intensity by mimicking the subtle and organic fluctuations of clouds moving across the sky.

Both the PRiSM and DiAL LED modules are custom-tailored by trained Sky Factory artists in accordance with the cloud patterns and spatial properties of each Open Sky Composition.

Sky Factory Luminaire:

Revelation and Aperture options –

24V DC

Junction box 5 port connector provided and required Use 5-conductor supply cord with outside diameter between 10-13.462mm

Junction box terminal block wire sizes: 0.2-2.5mm² For specific fixture details, see pages 2-3

To explore specific combinations of IRIS power supplies, control gear and Sky Factory luminaires, contact a Sky Factory SkyDesigner at 866.759.3228 or visit www.skyfactory.com



IRIS w Revelation Luminaires

Lighting (IRIS LED back-lit luminaire):

Circadian illusion of nature featuring location-specific, sunrise-to-sunset biomimicry and light intensity algorithms. For details, see page 1

Type IC, inherently protected

Strict LED binning standards assure consistent & high quality illumination

Polychromatic LED lamps positioned to match the composition

of SkyTile image selection

State of the art back lit technologies provide uniform illumination for the Luminous SkyTile graphic

Housed in a white powder-coated (non-ferrous) aluminum frame

Moisture and chemical resistant

Pre-wired junction box with a 5 port connector

Luminous SkyTile (lens):

Acrylic, Acrylite, or polycarbonate substrate

Durable and easy to clean non-glare matte finish

High resolution reproduction from proprietary digital image file

specifically designed for sunrise-to-sunset biomimicry

Content selection and customization of images a distinguishing feature of our products

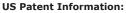
See our image library on our website and/or speak with a Sky Factory SkyDesigner Color-calibrated for daylight quality light source

Fade resistant pigmented inks containing UV inhibitors

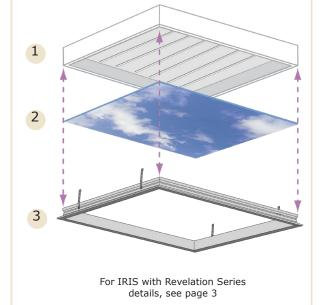
Revelation Elevator (frame):

Durable, moisture resistant and easy to clean Quick and easy installation Light weight powder-coated aluminum, white matte finish to match standard grid 2.75" (7cm) vertical profile Compatible with standard 15/16" or 24mm grid systems or hard ceilings Precision machined corners, seamless architectural appearance

To explore specific combinations of IRIS Power Systems and Sky Factory luminaires, contact a Sky Factory SkyDesigner at 866.759.3228 or visit www.skyfactory.com



Our products, systems, and methods may be protected by one or more of the following US Patents: Pat. 9,164,011, Pat. 8,851,700, Pat. 7,959,316, and Pat. 7,481,550, as well as other patents pending.





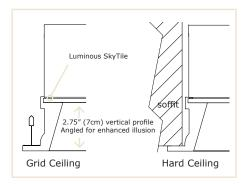
Sky Factory CB SCHEME IRIS w Revelation Luminous SkyCeilings Ref. No. DK-128546-UL



IRIS Revelation Series

Key Attributes:

15/16" (24mm) ceiling grid or hard ceiling applications 2.75" (7cm) vertical profile Non-ferrous, RF-free construction MRI compatible



Ceiling Clearance:

Fixture height from ceiling grid: 9.75" (24.8cm)

- Recommended min. space above ceiling grid: 11.625" (29.6cm) (where access above the ceiling is available
- from the side, ex: typical grid ceiling)

Recommended min. space above soffit: 13.75" (35cm) (where access above the ceiling is not avail-

able from the side, ex: typical hard ceiling)

Ceiling height 9' (2.74m) or over recommended

For help with ceiling constraints, please contact Sky Factory

Configurations:

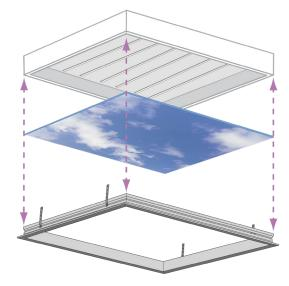
IRIS Revelation Series luminaires can be grouped together in a wide variety of configurations.

Installation:

Elevators, tiles and light box easily installed into standard 5/16" or 24mm grid systems and can be recessed into a variety of hard ceilings.

CE Compliant:

IRIS Revelation Series when used with IRIS Control Gear and Power Supplies CE Certified



IECEE

Model		Power ¹ IV DC	Weight	Drop Ceiling Application
IR-24-RVN Series	3.36	80.64		Fits in standard:
IR-24-RVN			29.3 lbs	2' x 4' on center, 15/16" grid system
IR-24-RVN-M			13.0 kg	60cm x 120cm on center, 25mm grid system
IR-24-RVN-G			13.8 kg	62.5cm x 187.5cm on center, 25mm grid system
IR-26-RVN Series	4.98	119.52		Fits in standard:
IR-26-RVN			45.8 lbs	2' x 6' on center, 15/16" grid system
IR-26-RVN-M			20.3 kg	60cm x 180cm on center, 25mm grid system
IR-26-RVN-G			21.6 kg	62.5cm x 187.5cm on center, 25mm grid system
IR-33-RVN Series	3.91	93.84		
IR-33-RVN			34.7 lbs	3' x 3'on center, 15/16" grid system
IR-33-RVN-M			15.5 kg	90cm x 90cm on center, 25mm grid system
IR-33-RVN-G			16.4 kg	93.75cm x 93.75cm on center, 25mm grid system
IR-34-RVN Series	4.98	119.52		
IR-34-RVN			43.5 lbs	3' x 4' on center, 15/16" grid system
IR-34-RVN-M			19.8 kg	90cm x 120cm on center, 25mm grid system
IR-34-RVN-G			20.5 kg	93.75cm x 125cm on center, 25mm grid system
IR-36-RVN Series	7.47	179.28		
IR-36-RVN			61 lbs	3' x 6' on center, 15/16" grid system
IR-36-RVN-M			27.0 kg	90cm x 180cm on center, 25mm grid system
IR-36-RVN-G			28.8 kg	93.75cm x 187.5cm on center, 25mm grid system
IR-44-RVN Series	6.64	159.36		
IR-44-RVN			54.4 lbs	4' x 4' on center, 15/16" grid system
IR-44-RVN-M			24.1 kg	120cm x 120cm on center, 25mm grid system
IR-44-RVN-G			25.7 kg	125cm x 125cm on center, 25mm grid system
IR-46-RVN Series	7.5	180		
IR-46-RVN			75.6 lbs	4' x 6' on center, 15/16" grid system
IR-46-RVN-M			33.5 kg	120cm x 180cm on center, 25mm grid system
IR-46-RVN-G			35.7 kg	125cm x 187.5cm on center, 25mm grid system
¹ Maximum potential power output shown. Programmed power output				Hard Ceiling Application IRXX Series luminaires fit in a variety of hard ceiling applications
typically 30% less.				Contact Sky Factory for specific finished opening dimensions